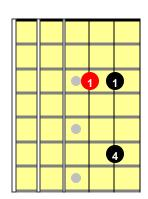
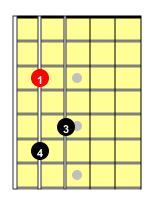
Вb

Diatonic Triads in Bb Major, 3rd Position (Type 4).

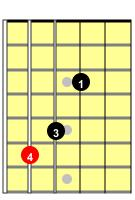


Cm

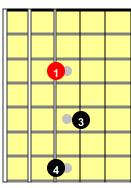


Dm

Eb

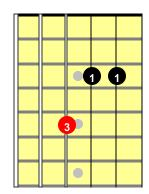




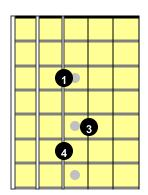


3

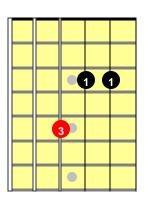
Gm



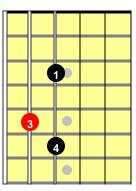
Fm



Gm

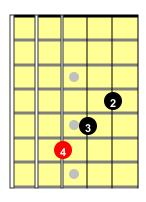


Ddim



Diatonic Triads in Eb Major, 3rd Position (Type 3).

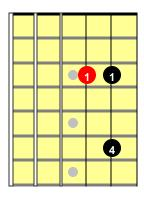
Ab



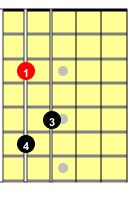
Bb

4

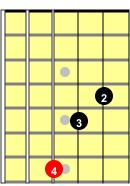
Eb



Cm

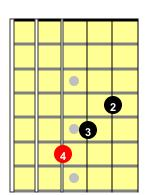


Adim

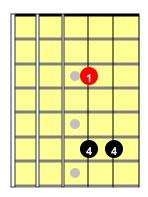


Ab

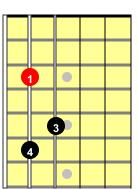
Diatonic Triads in Ab Major, 3rd Position (Type 2).



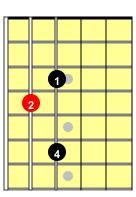
Bbm







Db





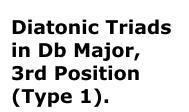


Db

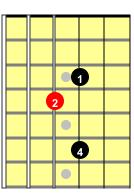
2

1

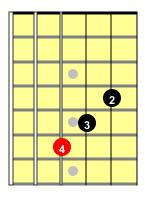
4



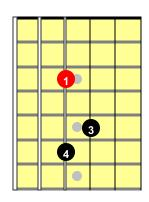




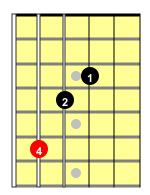
Ab



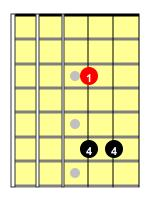
Fm



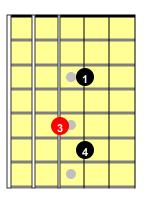
Ebm



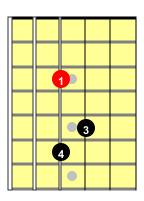
Bbm



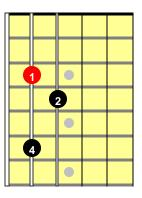
Gdim



Fm

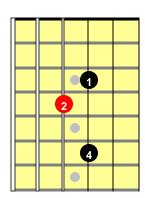


Cdim

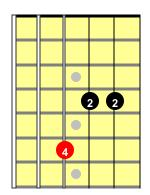


Gb

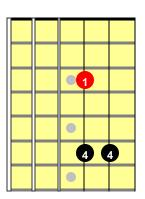
Diatonic Triads in Gb Major, 3rd Position (Type 1A).



Abm



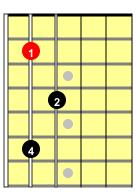
Bbm



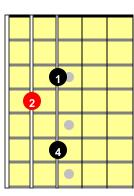
4

2

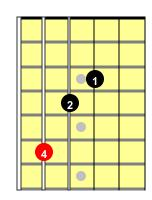
Cb



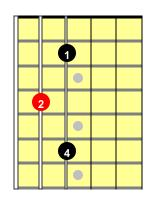
Db



Ebm

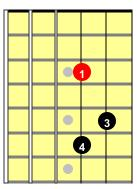


C#m



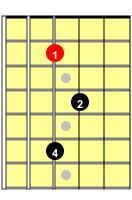
D#m

A#dim



Diatonic Triads in B Major, 3rd Position (Type 1B).





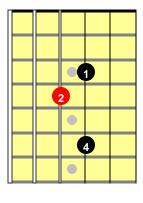
F#

В

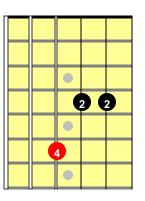
1

4

2



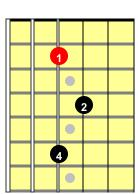
G#m



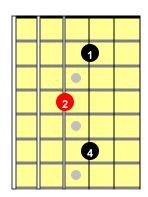
Fdim

Е

Diatonic Triads in E Major, **3rd Position** (Type 1C).



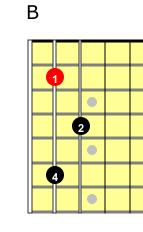
F#m



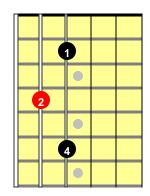


22 4

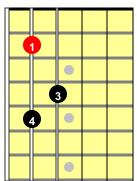
А 1



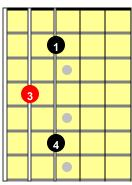
C#m



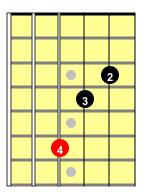
Bm



C#m

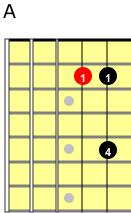


G#dim

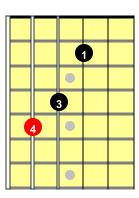


3 4

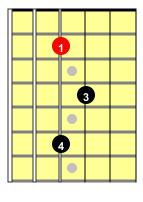
Diatonic Triads in A Major, 2nd Position Type 4).




D



Е

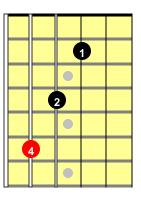


F#m



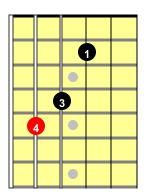
00 3

D#dim

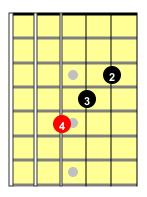


D Major Triad

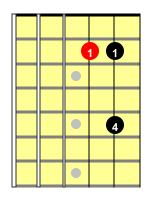
Diatonic Triads in D Major, 2nd Position (Type 3).



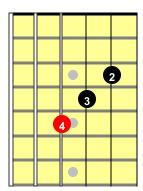
G Major Triad



A Major Triad

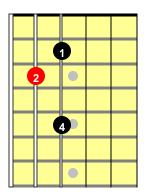


G Major Triad

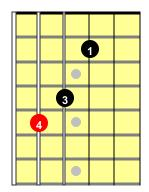


Diatonic Triads in G Major, 2nd Position Type 2).

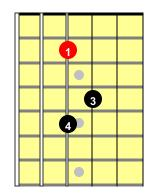
C Major Triad



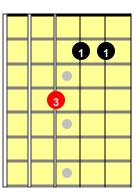
D Major Triad



E Minor Triad



F# Minor Triad



C#dim Triad

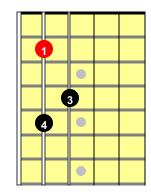
1

3

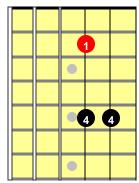
4

B Minor Triad

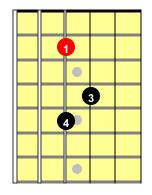
B Minor Triad



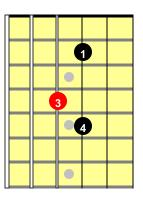
A Minor Triad



E Minor Triad

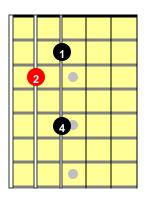


F#dim Triad

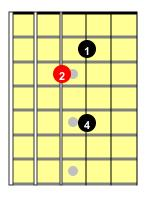


C Major Triad

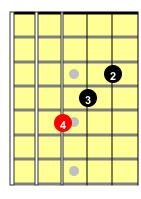
Diatonic Triads in C Major, 2nd Position (Type 1).



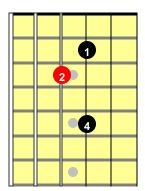
F Major Triad



G Major Triad



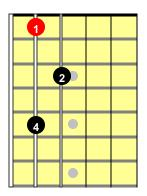
F Major Triad



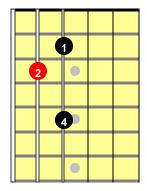
in F Major, 2nd Position Type 1A).

Diatonic Triads

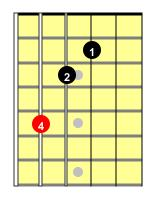
Bb Major Triad



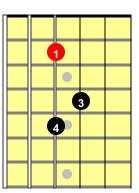
C Major Triad



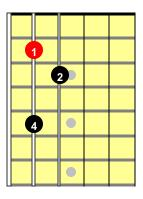
D Minor Triad



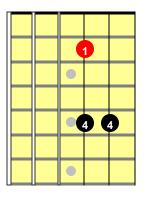
E Minor Triad



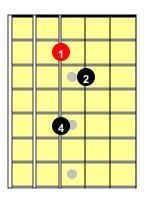
B Diminished Triad



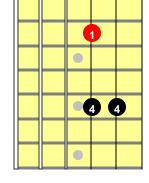
A Minor Triad



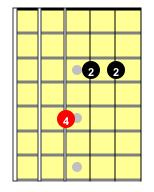
E Diminished Triad



A Minor Triad



G Minor Triad



D Minor Triad